REITWAY ENHANCED GLOBAL PROPERTY FUND (MLT) (\$) Retail Class

MINIMUM DISCLOSURE DOCUMENT

31 May 2025

The Investment Opportunity

The Reitway Enhanced Global Property Fund (MLT) is an investment product that provides investors with a geared exposure to a portfolio of REITs and REIT-like equities.

Investors need to be aware that the gearing magnifies returns (and losses) and is aimed at those seeking geared upside to a Global Property Fund.

The fund is domiciled in Malta, priced daily, and can be entered using USD. GBP and EUR.

In addition, investors benefit from the Reitway Enhanced Global Property Fund (MLT) being a roll up fund, where the excess income earned over and above the cost of the interest is not taxed

Fund objectives

The fund's primary objective is to generate high current income: however. investors will reap the inherent benefits of capital appreciation that come with real estate assets.

Mandate Compliance

The Fund remains within the reporting fund regime as at the date of this report

Regulatory

The Fund is managed as a Qualified Investor Hedge Fund according to BN52 of the Collective Investment Schemes Control Act and available to qualified investors only. The Fund prescribes to the principles of best execution and the Risk Management Framework incorporates best practice for the management of liquidity, credit and operational risk

Performance



Fund Facts

Fund Classification:	Qualified Investor Hedge Fund			
Fund Domicile:	Malta			
Fund Administrator:	Prescient Fund Services (Ireland) Limited			
Fund Auditor:	Deloitte Audit Limited			
Custodian:	Sparkasse Bank (Malta)			
Investment Manager:	Reitway Global (Pty) Ltd			
Inception Date:	27 November 2017			
Fund Size (All Classes):	\$3.571 million			
NAV Price: Retail (Inception):	1.00			
NAV Price: Retail (Month end): 0.8615				
Fund Units (Month end):	4 094 627			
Currency:	USD			
Minimum Investment:	\$ 10 000 or equivalent of R1 million for SA investors			
ISIN:	MT7000021440			
Subscription Frequency:	Daily			
Redemption Notice:	Daily before 12:00 (Guernsey)			
Redemption Frequency:	Daily			
Management Fee (Retail):	1.25% pa			
Performance Fee:	None			

Monthly Returns

		Jan	Feb	Mar	Apr	May	Jun	Jul	Aug	Sep	Oct	Nov	Dec	YTD
2025	Fund %	2.49	4.23	(7.30)	(2.90)	1.93								(1.98)
	Benchmark %	2.14	3.83	(1.79)	(0.89)	2.13								5.42
2024	Fund %	(5.81)	(0.37)	2.35	(10.06)	4.99	0.94	8.50	7.10	3.60	(7.26)	4.58	(11.11)	(4.98)
2024	Benchmark %	(4.56)	(0.66)	3.12	(5.92)	3.84	1.27	6.32	6.50	2.72	(4.91)	2.64	(7.46)	1.61
2023	Fund %	11.95	(5.87)	(4.57)	1.76	(4.77)	3.31	2.14	(3.71)	(7.65)	(6.37)	13.36	10.55	7.31
2025	Benchmark %	9.17	(4.24)	(3.21)	1.64	(4.31)	3.18	3.24	(3.20)	(6.62)	(5.01)	10.43	10.19	9.52
2022	Fund %	(8.04)	(7.69)	(7.69) 4.96 (5.89) (9.82) (11.69) 11.75 (8.27) (16.91) 1.74	4.20	(6.89)	(43.85)							
2022	Benchmark %	(6.18)	(2.75)	5.71	(5.21)	(5.14)	(8.14)	8.45	(6.23)	(12.26)	3.87	5.70	`(3.22)	(24.48)

The full table of historical returns since inception can be viewed on our website: reitwayglobal.com

*Past performance is not a reliable indicator of future performance. Performance is net of fees, before taxes, including imputation credits.

**Performance for March is calculated as at 21 March 2018 as investors withdrew the total of Class B1. Performance for April is calculated from 5 April 2018 as investors entered Class B1.

Risks

All investments carry risk. Different strategies may carry different levels of risk depending on the assets that make up the strategy. Assets with the highest long-term returns may also carry the highest level of short-term risk.

Neither returns nor the money you invest in the Fund is guaranteed. Where foreign securities are included in the Fund there may be additional risks such as potential constraints on liquidity and repatriation of funds, macroeconomic risk, political risk, foreign exchange risk, tax risk, settlement risk as well as potential limitations on the availability of market information. Certair investments - including those involving futures, options,

equity swaps, and other derivatives may give rise to substantial risk and might not be suitable for all investors

Risk Profile*

Medium Risk/Medium - High Risk (Property Funds)

•This Fund carries exposure to mainly property securities.

Property by nature is a moderate risk/moderate - high risk investment
Where the asset allocation contained in this MDD reflects offshore exposure, the Fund is

The Fund is exposed to interest rate risks and is sensitive to inflation and interest rate

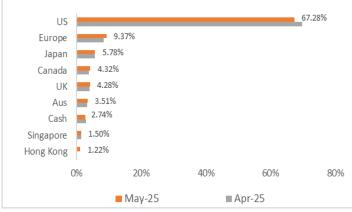
cycles. •The Fund is suitable for medium term investment horizons.

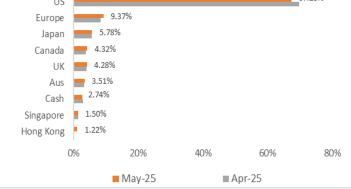
Less than 1 Yr 1 - 3 Yrs 3+ Yrs 3 - 5+ Yrs 5+ Yrs RISK = LOW RISK = L - M RISK = MED RISK = M - H RISK = HIGH

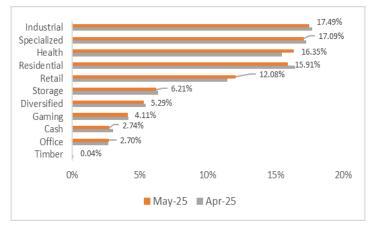




Geographic/Currency Diversification







Property Sector Diversification

Top 10 Holdings

Share	Exchange
Digital Realty Trust	NYSE
Equinix	NASDAQ
Merlin Properties	NYSE
Prologis	NYSE
Realty Income	JSE
Reitway Global Property Actively Managed Prescient ETF	NYSE
Simon Property Group	NYSE
Ventas	NYSE
Vici Properties	NYSE
Welltower Inc	NYSE

Fund Contact Details

Administrator | Registry enquiries:

Prescient Fund Services (Ireland) Limited 49 Mount Street Upper, Dublin 2 Ireland Phone: +353 1 676 6959 Email: TA@prescient.ie www.prescient.ie Custodian Sparkasse Bank Malta p.l.c 101 Townsquare, Ix-Xatt ta' Qui-si-Sana Sliema SLM3112, Malta Phone: +356 2133 5705 Email: info@sparkasse-bank-malta.com www.sparkasse-bank-malta.com

Investment Manager:

Reitway Global (Pty) Ltd 1st Floor, Crystal Towers, Cnr of Century Boulevard and Rialto Rd, Century City, Cape Town, 7441 South Africa Phone: +27 21 551 3688 Email: info@reitwayglobal.com www.reitwayglobal.com

DISCLAIMER: This minimum disclosure document has been prepared to provide you with general information only. In preparing this document, we did not take into account the investment objectives, financial situation or particular needs of any particular person. It is not intended to take the place of professional advice and you should not take action on specific issues in reliance on this information. Neither Reitway Enhanced Global Property Fund (MLT) SICAV plc nor any of its related parties, their employees or directors, provide any warranty of accuracy or reliability in relation to such information or accepts any liability to any person who relies on it. Past performance should not be taken as an indicator of future performance. You should constituent the organized memory of generatives, the entry of the organized form the website www.reitwayglobal.com, by calling +27 21 551 3688 or from your adviser.

Collective Investment Schemes are generally medium to long term investments. The value of participatory interests may go down as well as up. The investment manager does not provide any guarantee either with respect to the capital or the return of a Fund. Different classes of units apply to the Fund and are subject to different fees and charges. The fees and charges for each class are available in the Offering Memorandum. The investment manager has a right to close Funds to new investors in order to manage them more efficiently in accordance with their mandates. Commission and incentives may be paid and if so, will be included in overall costs. Income is re-invested on the re-investment date. Actual investment performance will differ based on the initial fees applicable, the actual investment date and the date of reinvestment of income. Dealing prices are calculated on a net asset value and auditor's fees, bank charges and trustee fees are levied against the Funds. Income distributions are included in the performance calculated for the Fund. The individual investor performance may differ as a result of initial fees, the date of reinvestment date, the date of reinvestment and dividend withholding tax. Income distributions are included in the performance calculations prior to deduction of applicable taxes. Performance ingraphs are sourced from information provided by JTC Fund Solutions (Guernsey) Ltd. Performance figures are calculated on a NAV to NAV basis over all reporting periods. The investment performance is for illustrative purposes only. The investment of income is calculated fas of the taxing the actual initial fees and all ongoing fees into account. The reinvestment of income is calculated on the actual amount distributed per participatory interest by using the ex-dividend date NAV price of the applicable class of the fund, irrespective of the actual reinvestment date. Prices are published on Bloomberg daily. The Reitway Enhanced Global Property Fund has been approved by the Malta Financial Services Auth